

CONFERENCE COMMITTEE

Dr Stephen Lyons Conference Chair Scientific Chair Dr Bassem Gerges Dr Rachel Green Committee Member Dr Martin Ritossa Committee Member Dr Aaron Budden Committee Member Dr Sarah Choi Committee Member Dr Erin Nesbitt-Hawes Committee Member Dr Mark Ruff Committee Member

AGES BOARD


Dr Stuart Salfinger President Dr Stephen Lyons Vice President Dr Rachel Green Honorary Secretary A/Prof Krish Karthigasu Treasurer Prof Jason Abbott Immediate Past President Dr Fariba Behnia-Willison Director Dr Kirsten Connan Director Dr Bassem Gerges Director Dr Helen Green Director Dr Martin Ritossa Director Dr Michael Wynn-Williams Director Dr Rachel Collings Trainee Representative Mrs Mary Sparksman General Manager, AGES

INVITED INTERNATIONAL FACULTY

Dr Chad Michener USA Prof Marc Possover FRA

INVITED FACULTY			
Dr Jan Baekelandt	BY	A/Prof Annabelle Farnsworth	NSW
Dr Marie Fidela Paraiso	USA	Dr Kerryn Phelps	NSW
FACULTY			

FACULTY			
Dr Kristen Pepin	USA	A/Prof Krish Karthigasu	WA
Prof Jason Abbott	NSW	Dr Lauren Kite	NSW
Prof Rodney Baber	NSW	Dr Michele Kwik	NSW
Dr Lucy Bates	NSW	A/Prof Alan Lam	NSW
Dr Fariba Behnia-Willison	SA	Dr Gene Lee	NSW
Dr Jennifer Bradford	NSW	Dr Stephen Lyons	NSW
Prof Victoria Brazil	QLD	Dr Lalla McCormack	NSW
Dr Alison Bryant-Smith	NSW	Dr Andrew McIntyre	VIC
Prof Gil Burton	NSW	Dr Luke McLindon	QLD
Dr Sarah Choi	NSW	A/Prof Harry Merkur	NSW
Dr Rachel Collings	QLD	Dr Jason Mak	NSW
A/Prof George Condous	NSW	Dr Manny Mangat	NSW
Dr Kirsten Connan	TAS	Dr Karen Mizia	NSW
Dr Danny Chou	NSW	Dr Alastair Morris	NSW
Dr Rebecca Deans	NSW	Dr Erin Nesbitt-Hawes	NSW
Dr Matthew Doane	NSW	Prof Andreas Obermair	QLD
Dr Stephen Ford	NSW	A/Prof John Pardey	NSW
Dr Bassem Gerges	NSW	Dr Emma Paterson	QLD
Dr Helen Green	QLD	Dr Martin Ritossa	SA
Dr Rachel Green	QLD	Dr Vijay Roach	NSW
A/Prof Rosalie Grivell	SA	Dr David Rosen	NSW
Dr Margaret Harpham	NSW	Dr Mark Ruff	NSW
Dr Amani Harris	NSW	Dr Stuart Salfinger	WA
Dr Thomas Hugh	NSW	Dr Christopher Smith	NSW
Dr Ken Jaaback	NSW	Dr Rebecca Szabo	VIC
Dr Angela Jay	NSW	Prof Thierry Vancaillie	NSW
Ms Sherin Jarvis	NSW	Dr Michael Wynn-Williams	QLD
Dr Supuni Kapurubandara	NSW	A/Prof Anusch Yazdani	QLD



YRD Event Management PO Box 717, Indooroopilly QLD 4068 Australia

Ph: +61 7 3368 2422 Fax: +61 7 3368 2433 Email: ages@yrd.com.au

CPD POINTS

This is a RANZCOG accredited meeting. Fellows of the college can claim 18.5 hours for Full Registratior (3 days).



MEMBERSHIP OF AGES

Membership application forms are available from the AGES website or from the AGES Secretariat. https://ages.com.au/membership-application/

This brochure and online registration are available on the AGES website: www.ages.com.au

WELCOME LETTER

We would like to welcome you to Sydney, the city that dazzles by day and by night, and home of the Sydney Opera House, the Harbour Bridge and some of the world's most beautiful beaches, for the AGES XXX Annual Scientific Meeting "Foundations & the Future" to be held on from the 5th to the 7th March 2020.

The theme "Foundations and the Future" encompasses two sub-themes. Firstly, our society has solid foundations established by previous AGES Boards and its members but also needs to remain dynamic to remain of relevance to its Members so that best care for our patients is ensured. Secondly, core topics relevant to all gynaecological surgeons will always remain central to AGES' role in ongoing education for its Members; in addition, new and advanced laparoscopic surgical techniques, as well as cuttingedge technologies will be showcased so that our Members can stay abreast of modern gynaecological endoscopic options for their patients.

The AGES ASM 2020 scientific committee has developed a program showcasing a spectacular team of local and international speakers, including Marc Possover from France and Chad Michener from the USA. We are also joined by Marie Fidela Paraiso, the immediate past president of the AAGL. In addition, Annabelle Farnsworth will be the first female to have the honour of delivering the Dan O'Connor Perpetual Lecture, and to top it all off, in the very last session Dr Kerryn Phelps AM will have the vexed task of "herding the cats" in the AGES Q&A Forum.

We hope you enjoy the next few days, in a not to be missed meeting, taking us back to our foundations and guiding us towards the future of gynaecology, obstetrics and more – Foundations and the Future!

Dr Stephen Lyons

Conference Chair AGES, Vice-President \$

Dr Bassem Gerges Scientific Chair AGES, Director

INVITED FACULTY



Dr Chad Michener



Prof Marc Possover



Dr Jan Baekelandt



A/Prof Annabelle Farnsworth



Dr Marie Fidela Paraiso



Prof Kerryn Phelps

Please find the Invited Faculty Biographies on the following page.

INVITED INTERNATIONAL FACULTY



Dr Chad Michener

Dr. Chad Michener is a board certified Gynecologic Oncologist and Associate Professor of Surgery in the Cleveland Clinic Lerner College of Medicine. Dr. Michener completed residency in Obstetrics and Gynecology at Bethesda Hospital in Cincinnati, OH. Following his residency he was a Cancer Research Fellow in the Molecular Signaling Section of the Laboratory of Pathology at the National Cancer Institute and subsequently completed his clinical fellowship in Gynecologic Oncology at the Cleveland Clinic. He joined the Division of Gynecologic Oncology in the Women's

Health Institute at the Cleveland Clinic in 2004. He is currently Interim Chair of the Department of Subspecialty Services for Women's Health and serves as the Associate Fellowship Director for Gynecologic Oncology.

Research interests include genetic basis of Gynecologic cancers, screening and early detection of gynecologic cancers, chemoresistance in ovarian cancer, and the application of Single port, robotic and standard laparoscopy in the treatment of gynecologic cancers.



Prof Marc Possover

Prof Marc Possover began his medical studies at the University of Nancy in France at the age of 15 and graduated at the age of 22. He is a specialist in Gynecology and Obstetrics as well as a certified specialist in Special Operative Gynecology and Oncological Surgery.

Prof. Possover is Director of The Possover International Medical Center AG in Zurich, Professor of Neuropelveology at the University of Aarhus, Denmark, and Associate Professor at the University of Cologne, Germany. Prof. Possover is also President of the International Society of Neuropelveology (www.theison.org), the pioneer of minimally invasive surgical techniques for the treatment of pelvic gynecological tumors and deep infiltrating endometriosis, and the world's leading expert in the treatment of pelvic nerve disease.

Prof. Possover is the pioneer and founder of Neuropelveology - a new discipline in medicine that deals with neuropathic pelvic pain, endometriosis of the pelvic nerves and pelvic nerve dysfunctions. He has developed nerve-sparing pelvic surgery and a method for the laparoscopic implantation of neuroprostheses. Neuromodulation, which enables patients with spinal cord injuries to regain some functions, was also developed by Prof. Possover.

Prof. Possover is nationally and internationally renowned for his research, academic and clinical merits in the fields of gynaecological oncology, surgical endometriosis treatment and Neuropelveology. He has written scientific papers for numerous scientific journals and published articles in various medical textbooks and reference books. His numerous awards from leading and highly respected medical associations prove his competence and exceptional knowledge.



INVITED FACULTY



Dr Jan Baekelandt

Jan Baekelandt qualified as a medical doctor in 1999 and as a specialist in gynaecology and obstetrics in 2004 at the Catholic University of Leuven, Belgium. From 2004 to 2006, he subspecialised as a gynaecological oncologist in Pretoria, South Africa, and Koln, Germany. He currently consults at Imelda Hospital

in Bonheiden, Belgium, specialising in gynaecological oncology and endoscopic and robotic surgery. Jan started his vNOTES research in 2012, introduced vNOTES in his daily practice in 2013, and has performed more than 1000 vNOTES cases to date.



A/Prof Annabelle Farnsworth

A/Professor Annabelle Farnsworth is a graduate of the University of Sydney and trained as a histopathologist at Royal Prince Alfred Hospital. She was Director of Anatomical Pathology at the Royal Hospital for Women, Paddington, before joining the Douglass practice in 1995. A/Professor Farnsworth is a specialist gynaecological histopathologist and cytopathologist and is the Director of Cytopathology and GynaePath at Douglass Hanly Moir Pathology where she also holds the position of Medical Director. She is well known throughout Australia and internationally for her contributions to cytology and gynaecological pathology.

She is a past President of the Australian Society of Cytology and a member of the Executive Committee of the International Academy of Cytology. She is the current president of the Australian Society of Colposcopy and Cervical Pathology. Annabelle is Head of Pathology at the University of Notre Dame, School of Medicine Sydney. A/Professor Farnsworth has published numerous papers and is co-author of a respected textbook on ovarian pathology. In 2013 she was made an Honorary fellow of the Royal Australian and New Zealand College of Obstetricians and Gynaecologists.



Dr Marie Fidela Paraiso

Dr. Paraiso is a staff physician in the Department of Obstetrics and Gynecology at Cleveland Clinic, where she also serves as Head of the Center for Urogynecology and Reconstructive Pelvic Surgery. She also sees patients in the Center for Specialized Women's health and has a joint appointment in Urology.

Dr. Paraiso is skilled in advanced laparoscopy, robotic surgery, midurethral slings, mini-slings, advanced vaginal reconstructive surgery, pelvic organ prolapse repair kit procedures, and sacral neuromodulation (bladder pacemakers). Most recently, Dr. Paraiso has embraced the burgeoning field of robotic surgery, adapting several of her innovative surgical techniques to robotic-assisted laparoscopic approaches.



Prof Kerryn Phelps

Dr Kerryn Phelps AM is a mother, doctor, business woman, health communicator, public health and civil rights advocate, author and media commentator.

Dr Phelps was the first woman and Independent to be elected to the seat of Wentworth in the House of Representatives, in the Federal By Election 2018. In 2016 she was elected to the City of Sydney Council, and was Deputy Lord Mayor from 2016 to 2017. She was first female President of the Australian Medical Association.

For two decades, Dr Phelps has been at the forefront of the struggle for LGBTQI inclusion and equality in Australia. She is also an Ambassador for Barnardo's child protection work, a Patron of ACON's Pride in Health+Wellbeing program.

Her media career includes medical reporting on morning television, health columnist for over 25 years for the Australian Women's Weekly and authoring six health books.

Dr Phelps was awarded an Order of Australia for her contributions to Medicine as well as the Centenary Medal.





THURSD	AY 5 [™] MARCH 2020				
0700 - 0800	REGISTRATION		Ма	ritime Ballroom & Foyer	
0800 - 1010	SESSION ONE: FUTURE Grand Ballroon			Grand Ballroom	
	Session Chairs: Stephen Lyons & Stuart Salfinger				
	Welcome				
	KEYNOTE: Neuropelveology - A new discipline in medicine - Marc Possover				
	KEYNOTE: Total abdominal hysterectomy - Please explain! - Chad Michener				
	Beyond sacral colpopexy: When robotics is most useful in pelvic organ prolapse surgery - Marie Fidela Paraiso, AAGL President				
	vNOTES and pathways to the future - Jan Baekela	andt (Sponsor	ed by Applied Medical)		
	Panel Discussion				
1010 - 1040	MORNING TEA, TRADE EXHIBITION & DIGITAL	FREE COMM	UNICATIONS Ma	ritime Ballroom & Foyer	
1040 - 1230	SESSION TWO A: HYSTERECTOMY - Gran PAST, PRESENT, FUTURE	nd Ballroom 1	SESSION TWO B: OFFICE GYNAE UPDATE	Grand Ballroom 2	
	Session Chairs: Bassem Gerges & Emma Readman		Session Chairs: Erin Nesbitt-Hawes & Mark Ruff		
	Evolution of hysterectomy - Thierry Vancaillie		Vulval dermatology - An update - Je l	nnifer Bradford	
	The LACC Trial - Not all that glitters is gold - Heler	n Green	Vulval pain syndromes - Lauren Kit	e	
	Route of vaginal cuff closure at TLH - Where are w Chad Michener	e now? -	Dyspareunia and vaginismus - Sherin Jarvis		
	Caesarean hysterectomy - Ken Jaaback		Prolapse and pessaries - Lucy Bate	s	
	Vaginal hysterectomy - Preferred but unloved? - Gil Burton		Ambulatory hysteroscopy - Jason Mak		
	Uterine Transplant - Rebecca Deans		Recurrent pelvic organ prolapse: What we have learned over the last 20 years at the Cleveland Clinic - Marie Fidela Paraiso		
	Panel Discussion		Panel Discussion		
1230 - 1330	LUNCH, TRADE EXHIBITION & DIGITAL FREE C	OMMUNICAT	TONS Ma.	ritime Ballroom & Foyer	
1330 - 1500	SESSION THREE A: Grand Ballroom 1 FREE COMMUNICATIONS Session Chairs: Sarah Choi & Krish Karthigasu	COMMUNIC	HREE B: FREE Grand Ballroom 2 CATIONS rs: Rachel Collings & George Hardas		
	Maternal Morbidities: A Challenge For Bangladesh - Musarrat Sultana	Increasing th	ne adoption of ambulatory y in Australia - cost comparisons and faction - Pav Nanayakkara		
	Improved Low Anterior Resection Syndrome scores after rectal disc resection in women with Deep Infiltrating Endometriosis Vanessa Lusink	Ultrasound-I	nd external validation of the Based Endometriosis Scoring System ercedes Vaquero	Interactive Hubs 1	
	Safety, technique and outcomes of stellate ganglion blocks for vasomotor symptoms - Michelle W Emerson	Endometrios	e Imaging in Deep Infiltrating sis: predicting depth of disease in d specimens - Kate Stone	(1330 - 1430) Maritime Ballroom	
	International survey of obstetrician/ gynecologists on awareness of ultrasound for diagnosing endometriosis - Mathew Leonardi	competency in learning u learning curv of Douglas o	r trainees would benefit from a -based medical education model ditrasound for endometriosis: A we study for the detection of pouch abliteration and deep endometriosis in gynaecological sonology zarino Ong		
	Visual Symptoms among Surgeons Performing Minimally Invasive Surgeries in Australia and New Zealand - Ameer Alhusuny	Foundation, and Biobank Questionnai with ovarian	Endometriosis Research WERF, Endometriosis Phenome king Harmonisation Project (EPHect) re a good triaging tool for women and posterior compartment sis? - Kiran Vanza		
	MRI sliding sign: feasibility to assess bowel and uterine mobility using motion MRI in the preoperative planning for pelvic endometriosis? - Rose McDonnell	(TVUS) findir	oetween Transvaginal Ultrasound ngs and laparoscopy in prediction of ting Endometriosis (DIE) - ttanasri		
	Risk factors for conversion to open surgery in benign gynaecological laparoscopies - Lucy Richards	Deep Endom	e Deceiving: the Prevalence of netriosis and Pouch of Douglas When the Ovaries are Normal - a		

A systematic review of the literature of pregnancy after bilateral salpingectomy -Tanja Baltus

Augmentation of Native Tissue Vaginal Repair with autologous biological graft: Safety, feasibility and efficacy - **Robert Carey**

Cystic Spaces in the Endometrium, a Contemporary Retrospective Cohort Study in a Tertiary Centre - Rosemary D McBain

Developing a tool to predict absence of endometriosis in women with pelvic pain -**Charlotte Reddington**

AFTERNOON TEA, TRADE EXHIBITION & DIGITAL FREE COMMUNICATIONS 1500 - 1530

Maritime Ballroom & Foyer

1530 - 1700	SESSION FOUR A - GONE IN 420
	SECONDS ENDOSCOPIC SURGERY
	AND REVOND

SESSION FOUR B - GONE IN 420 SECONDS SEXUALITY, FERTILITY & OBSTETRICS

Energy sources - Where did we come from, where are we going? - Amani Harris

Foundation, not the future - Left lateral tilt at C-Section -**Matthew Doane** Myomectomy for fertility or an exercise in futility? -

Protecting the posture - Laparoscopic Ergonomics -Martin Ritossa Ashermans - Is there a way out? - Lalla McCormack

David Rosen The "perfect" caesarean section - Rachel Green

Physiology of laparoscopy - What the anaesthetists wish we knew - Stephen Ford

Rest in peace dear forceps? The future of instrumental delivery - Rachel Collings

Endometriosis pre-operative planning - IDEA guidelines -**George Condous**

Towards normal abdominal delivery - **Bassem Gerges**

Caesarean section scar thickness and ultrasound assessment - Karen Mizia

Erin Nesbitt-Hawes

Caesarean scar niche reconstruction - Sarah Choi

Fetoscopic Surgery - Past, present, future -**Margaret Harpham**

Enhancing recovery after Caesarean section -

What's in the name? Eponymous O&G - Andrew McIntyre

Pregnancy & hypertension - Opiates & NSAIDS? - Gene Lee

Peri-operative VTE prevention - Hail Aspirin! -Fariba Behnia-Willison

Laparoscopic cerclage - Krish Karthigasu

Haemostatic agents - An update - Alison Bryant-Smith

Who's doing what? Mature sexuality - Harry Merkur

Peritoneal pockets - Who cares? - Mark Ruff Laparoscopic surgery in pregnancy - Christopher Smith PCOS - where are we now? - Michele Kwik Ovulation induction made easy - When? How? Why? -**Manny Mangat**

CLOSE OF DAY ONE

1700 - 1800 **WELCOME RECEPTION**

FRIDAY 6TH MARCH 2020

REGISTRATION & LIGHT BREAKFAST 0730 - 0800

Maritime Ballroom & Foyer

SESSION FIVE: NEUROPELVEOLOGY UNRAVELLED - LIVE CADAVERIC SURGERY Danny Chou, Dr Emma Paterson, Marc Possover & Michael Wynn-Williams

Interactive Hubs 2 Maritime Ballroom

MORNING TEA, TRADE EXHIBITION & DIGITAL FREE COMMUNICATIONS Maritime Ballroom & Foyer

1000 - 1030 1030 - 1215

1700

SESSION SIX: ENSURING SAFETY FOR THE FUTURE - M&M LIVE

Foundations of an effective M&M meeting -

Interactive Hubs 3

Thomas Hugh

SurgicalPerformance Update - Andreas Obermair

Live M&M - Andreas Obermair & Stephen Lyons

AGES Travelling Fellowship - Supuni Kapurubandara

AGES AAGL Exchange Lecture: Risk of Complication at the Time of Laparoscopic Hysterectomy; A Prediction Model Built from The National Surgical Quality Improvement Program Database - Kristen Pepin

Interactive Hubs 4 (1145 - 1245) Maritime Ballroom

1215 - 1315

LUNCH, TRADE EXHIBITION & DIGITAL FREE COMMUNICATIONS

Maritime Ballroom & Foyer

Session Chairs: Amani Harris & Harry Merkur

A randomised, double-blind, placebo controlled trial of fractionated carbon dioxide laser treatment for women with post-menopausal vaginal atrophy symptoms - **Fiona Li**

Bladder Care Following Laparoscopy for Benign Non-Hysterectomy Gynaecological Conditions: A Randomised Controlled Trial - Lalla McCormack

Superficial endometriosis can be seen on ultrasound: a diagnostic accuracy study of a novel ultrasound technique called saline-infusion sonoPODography - **Mathew Leonardi**

The Myometrial-Cervical Ratio (MCR): A new measurement to improve the ultrasound diagnosis of Adenomyosis -

Kate Stone

The Traffic Light Pilot Study: a pilot study assessing the quality of interventions in obstetrics and gynaecology -

Krystle Chong

Virtual Clinics in Gynaecology: Can we shorten the wait? Assessing the success, feasibility and patient acceptance of Virtual (Telephone) Clinics for Postmenopausal Bleeding - **Samantha Mooney**

Fight or Flight: Biological measures of surgeon stress during surgery - Aaron Budden

We live in a virtual world: Training the trainee using an integrated Visual Reality Stimulator training curriculum -

Samantha Mooney

Botulinum toxin A (Botox) injection into muscles of pelvic floor as a treatment for chronic pelvic pain secondary to pelvic floor muscular spasm - A Pilot Study - **Alaina Francis**

1445 - 1515 AFTERNOON TEA, TRADE EXHIBITION & DIGITAL FREE COMMUNICATIONS

Maritime Ballroom & Foyer

1515 - 1700 SESSION EIGHT: LESSONS LEARNT

Session Chairs: Fariba Behnia-Willison & Martin Healey

Grana Banroon

Video face-off! Surgical management of endometriosis - Cold-cut & bipolar vs monopolar vs ultrasonic vs robotic -

Alan Lam, Stephen Lyons, Alastair Morris & John Pardey

Foolproofing the surgical future - ERAS - Jason Abbott

Panel Discussion

Dan O'Connor Perpetual Lecture - A brief history of cervical screening - Annabelle Farnsworth

1700 CLOSE OF DAY TWO

1700 - 1800 AGES ANNUAL GENERAL MEETING

Wharf Room 3 - 4

1900 - 2300 AGES ANNUAL BLACK TIE GALA DINNER, AWARDS & CHARITY AUCTION

Grand Ballroom

SATURDAY 7TH MARCH 2020

0715 - 0815	SurgicalPerformance Breakfast Session	Wharf Rooms 1 - 3
0800 - 0830	REGISTRATION & LIGHT BREAKFAST	Maritime Ballroom & Foyer

0830 - 1015 SESSION NINE: SURGICAL FOUNDATIONS

2 12 11

Session Chairs: Robert Ford & Rachel Green

Re-laying the foundations - Managing the trainee in trouble - **Rosalie Grivell**

A solid foundation - The AGES Fellowship training program - Anusch Yazdani

LapCo TT - The solid foundation of teaching - Luke McLindon

Feedback - The foundation of learning - Rebecca Szabo

Maintenance and evolution after the fellowship - Stuart Salfinger

Is there a future for the Generalist - Vijay Roach

Panel Discussion

1015 - 1045 MORNING TEA & TRADE EXHIBITION

Maritime Ballroom & Foyer

1045 - 1205 SESSION TEN: THE FUTURE - PUSHING THE LIMITS

Grand Ballroom

session chairs. Mister Connair & staart saijinge

Menopause back to the future - Rod Baber

Neuropelveology and the future - Marc Possover

Laparoscopic hysterectomy - Keeping the surgeon safe - Chad Michener

It's time to consider "trauma-informed care" - Angela Jay

Tribes and Teams - Victoria Brazil

5 - 1305 SESSION ELEVEN: THE FUTURE SURGEON - Q&A

Grand Ballroom

Moderators. Rerryn Pheips & Busselli Gerge.

Panel members: Victoria Brazil, Kirsten Connan, Annabelle Farnsworth, Rosalie Grivell, Chad Michener, Marc Possover, Stuart Salfinger, Vijay Roach

1305 - 1330 CLOSE OF DAY THREE & LUNCH ON THE GO

AGES INTERACTIVE HUBS

AGES is proud to once again announce the inaugural Interactive Hubs, held in conjunction with our Industry Partners. The Interactive Hub is the AGES Society's response to the changing needs of our members and industry partners. Industry want more than to simply show their product on a stand, they want AGES members to use their product as it is intended - at least in a simulated manner. AGES Members have frequently commented that they want more hands-on training; skill acquisition and technical improvement to see immediate changes in their clinical practice. Whilst there are many workshops available to gynaecological surgeons, none have access to the skilled faculty of the AGES membership and the multitude of products that our industry partners want to showcase for improved patient care. The Hub experience is a Members only experience!

Interactive Hub sessions will be held during the ASM on Thursday, 5th March at 1.30pm, Friday 6th March at 9.00am, 10.30am and 11.45am.

Please see below the industry sponsors hubs with more information available on the AGES website:



Applied Medical Johnson & Johnson Olympus

Avant **Karl Storz** Stryker

Hologic Medtronic



LIVE CADAVERIC SURGERY

NEUROPELVEOLOGY UNRAVELLED

Dr Danny Chou Dr Emma Paterson Prof Marc Possover Dr Michael Wynn-Williams





Trade Exhibition Maritime Ballroom, Hyatt Regency, Sydney Thursday 5th March 2020 5.00pm - 6.00pm

AGES ANNUAL BLACK & WHITE TIE GALA DINNER, **AWARDS & CHARITY AUCTION -** Celebrating 30 years of AGES

Grand Ballroom, Hyatt Regency, Sydney Friday, 6th March 2020

Dress: Formal, Black & White

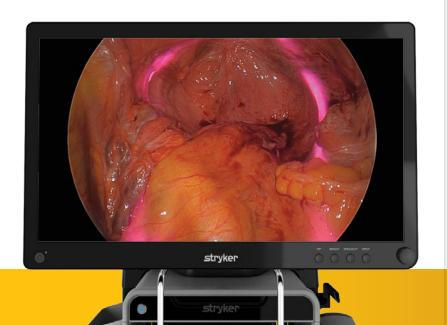




*s*tryker

1688 AIM 4K

camera platform



4K Camera with IRIS technology.

One camera.
All specialties.

Heated, humidified, smoke evacuated insufflation.

See more. **Do more.**

More specialty expertise.

More gynaecologists protected.

We've got your back.

Dr Fiona Langdon Obstetrician and gynaecologist Western Australia





*IMPORTANT: Professional indemnity insurance products are issued by Avant Insurance Limited, ABN 82 003 707 471, AFSL 238 765. The information provided here is general advice only. You should consider the appropriateness of the advice having regard to your own objectives, financial situation and needs before deciding to purchase or continuing to hold a policy with us. For full details including the terms, conditions and exclusions that apply, please read and consider the policy wording and Product Disclosure Statement, which is available at avant.org.au or by contacting us on 1800 128 268.

MJN 219.3–1 02/20 (0811)



- Attend all three AGES Meetings in 2020 for only \$1,800.00, saving of up to 50% per meeting. Only applicable for 3+ year members.
- Savings of up to 15% on member registration fees for AGES meetings.
- Exclusive access to the new "AGES Video Library Members only".
- Eligibility to register for the AGES Laparoscopic Anatomy Pelvic Dissection & Demonstration Workshops (LAP-D).
- Eligibility to register for the AGES Interactive Hubs.
- · Eligibility to apply for AGES Research Grants.
- SurgicalPerformance 1-year Premium subscriptions will be available at a subsidised rate of \$100 to all Ordinary Members of AGES in 2020. This includes SurgicalPerformance's self-auditing Software and AGES/SurgicalPerformance webinars.
- Complimentary subscription to the Journal of Minimally Invasive Gynaecology (formerly AAGL) Journal).
- Option to subscribe to the International Urogynaecology Journal instead of JMIG for an additional
- AGES electronic newsletter, eScope, published three times annually.
- Eligibility to register for the "Who do you want to be when you grow up" Seminars.
- Member access to AGES website and resources.
- · Downloadable "AGES Member Icon" available for use in signature blocks and websites.
- · Listing on the Membership Directory of the AGES website.
- Eligibility to apply for a position in the AGES Training Program in Gynaecological Endoscopy

JOIN NOW FOR 2020 www.ages.com.au



Endometrial Ablation

Over 3 million procedures worldwide. /oSure

All-in-one solution for you and your patients.

Taking see and treat to the next level.

Transforming the fluid management experience.

GYN Surgical Solutions | hologic.com

ADS-02897-AUS-EN Rev.001 Hologic Inc. ©2020 Hologic (Australia and New Zealand) Pty Ltd, Suite 302, Level 3, 2 Lyon Park Road, Macquarie Park NSW 2113. Tel. +61 2 9888 8000. ABN 95 079 821 275.

FLOORPLAN



- **31** Amily
- 25 Avant
- 27 BD Bard
- 7 Endotherapeutics
- 26 High Tech Medical
- 13 Karl Storz Endoscopy
- **32** Medical Devices
- **29** MSD
- **6b** Rural Locum Assistance Program
- 6a Teleflex Medical Australia

- 24 Applied Medical
- 33 Bayer
- 28 ConMed
- 19 Guerbet
- 22 Hologic
- 20a LifeHealthcare
- **14** Medtronic
- **18** Olympus
- 21 Stryker

- 16 Aspen Australia
- **17** Baxter Healthcare
- 23 Device Technologies
- **8** Gynaepath Douglass Hanly Moir Pathology
- **12** Johnson & Johnson
- 9 Matrix Surgical
- 20b Mentone Educational
- **30** The O.R. Company
- 1 SurgicalPerformance



Introducing the latest TruClear™ system advancements for your hysteroscopy procedures



TruClear™ Tissue Removal System



HysteroLux™ Fluid Management System



Medtronic

INDUSTRY PARTNERS

AGES gratefully acknowledges the following Industry Partners that have confirmed their support at the time of publication:

Medtronic

AGES Educational Training Partner





Gold Partners of AGES 2020













Major Partners of AGES ASM 2020

Amily

Baxter Healthcare

Endotherapeutics

High Tech Medical

Medical Devices

The O.R. Company

Single Exhibitors

Aspen Australia

BD Bard

Guerbet

LifeHealthcare

Mentone Educational

Rural Locum Assistance Program Bayer

ConMed

Gynaepath - Douglass Hanly Moir Pathology

Matrix Surgical

MSD

Teleflex Medical Australia

Follow us on social media!!

- Facebook https://www.facebook.com/agessociety/
- Twitter @AGES_Society
 - Instagram https://www.instagram.com/ages_society/ or @ages_society
- LinkedIn https://www.linkedin.com/company/ages--australasian-gynaecological-endoscopy-and-surgerysociety-limited



PRIZES & AWARDS

Best Free Communication Presentation
Sponsored by Medtronic

Outstanding New Presenter
Sponsored by Johnson & Johnson Medical

Interactive Hub of the Year Sponsored by AGES

Outstanding Trainee Presentation The Platinum Laparoscope Award Sponsored by Stryker & AGES Best Digital Communications Presentation
Sponsored by Karl Storz

AGES/Medtronic Travelling Fellowship 2020 Sponsored by Medtronic

> AGES/Hologic Hysteroscopic Fellowship 2020 Sponsored by Hologic

AGES/AAGL Exchange Lecture
Sponsored by AGES



As a global leader in medical technology, services and solutions, Medtronic improves the lives and health of millions of people each year. We use our deep clinical, therapeutic, and economic expertise to address the complex challenges faced by healthcare systems today. Let's take healthcare Further, Together.

Learn more at Medtronic.com.au.

APPLIED MEDICAL

Applied Medical is a global medical device company based in Southern California. Applied Medical designs, develops and manufactures innovative technologies that advance minimally invasive surgery and enhance patient outcomes.

A high level of vertical integration, along with unparalleled investment in research, development and world-leading manufacturing processes, allows Applied Medical to respond quickly to surgeon feedback and meet evolving clinical needs. This is exemplified by the rapid evolution of the Voyant® Intelligent Energy system.

Applied Medical's long-standing commitment to clinical training, surgical education programs and symposia places special emphasis on enhancing minimally invasive skills and improving clinical outcomes. As surgeons consider adopting the innovative vaginal natural orifice transluminal endoscopic surgery (vNOTES) for their patients, Applied Medical is excited to be able to support them to gain insight into the clinical benefits, challenges and training pathways for the safe adoption of this emerging surgical approach.

As a new generation medical device company, Applied Medical is equally committed to improving the accessibility and affordability of high-quality healthcare globally.

STRYKER

Stryker is one of the world's leading medical technology companies and, together with its customers, is driven to make healthcare better. The company offers innovative products and services in Orthopaedics, Medical and Surgical, and Neurotechnology and Spine that help improve patient and hospital outcomes.

More information is available at www.stryker.com

AVANT MUTUAL

Avant has a proud heritage of protecting the Australian medical profession that spans over 125 years.

Established by a small group of doctors as a mutual in 1893, Avant is now Australia's leading medical defence organisation, representing over 75,000 healthcare practitioners and students across every state and territory. We're here for the long term.

We remain a mutual organisation, serving our members, not shareholders, ensuring our members will always be at the heart of everything we do. www.avant.org.au

DEVICE TECHNOLOGIES

For over 25 years, Device Technologies has been pioneering possibility in the Australasian healthcare landscape seeking out and bringing to market, some of the world's most advanced healthcare products. From high-quality consumables advanced theatre equipment Device Technologies robotics, and is Australasia's largest independent provider of medical solutions and technologies. Partnering with the world's most innovative medical companies, we offer a comprehensive range of supplies with client care at the core of our values. Our dedicated team of over 650 highly skilled healthcare specialists and support staff, is committed to providing superior outcomes for healthcare professionals and their patients across the entire healthcare community.

HOLOGIC

We are an innovative medical technology company primarily focused on improving women's health and wellbeing through early detection and treatment. Our purpose is to enable healthier lives everywhere, every day.

Our game-changing diagnostic, detection, surgical and medical aesthetic products are designed to diagnose and treat patients earlier and more effectively. As global champions of women's health, we bring The Science of Sure® to life by helping healthcare professionals minimise

doubt and maximise the confidence in

their decisions and diagnoses

JOHNSON & JOHNSON

Johnson & Johnson Medical Devices produces a range of innovative products and solutions used primarily by healthcare professionals in the fields of gynaecology, orthopaedics, neurovascular, surgery, vision care, diabetes care, infection prevention, cardiovascular disease, sports medicine, oncology and aesthetics.

Johnson & Johnson Medical Devices believes that innovation is critical to our mission of caring and saving lives. We are uniquely positioned to lead the advancement of health care delivery by developing customer-focused solutions and collaborating to bring innovation to life. Locally, we embrace innovation through local partnerships and programs that help shape the medical technology industry.

KARL STORZ

Since its beginnings in 1945, KARL STORZ has established itself globally as a world leader in the production and distribution of endoscopes, medical devices and cameras. KARL STORZ Endoscopy Australia is a wholly owned affiliate of KARL STORZ SE & Co. KG and the parent company remains owned by the STORZ family. The majority of manufacturing is carried out in Tuttlingen, Germany where the art of instrument making is alive and well.

In 2020, KARL STORZ Endoscopy celebrates 75 years of setting the Diamond Standard in Endoscopy.

At the 2020 AGES ASM we are proud to present the latest in Operative Hysteroscopy, Virtual Reality Trainers, Laparoscopic Instrumentation plus Endoscopic Camera Systems including 4K, Near-Infra Red and 3D technology.

OLYMPUS

At Olympus, we are focused on improving people's lives every day. Since its inception in 1919, Olympus has continuously evolved to become one of the world's leading medical technology manufacturers. We are committed to the development of early detection and minimally invasive solutions, aiming to improve the level of patient care. Offering solutions in diagnostic and interventional hysteroscopy, colposcopy, near-infrared imaging and laparoscopic surgery, the Olympus team is here to support you. Visit our stand today to find out more.



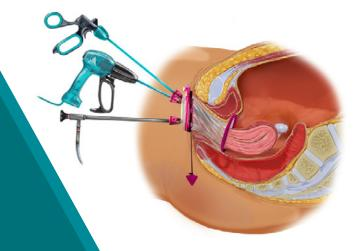
THUNDERBEAT



Making people's lives healthier, safer and more fulfilling.

PARTNERING WITH GYNAECOLOGISTS TO ADVANCE MINIMALLY INVASIVE SURGERY





Visit the Applied Medical booth to learn more about vaginal natural orifice transluminal endoscopic surgery (vNOTES).



Follow us on Twitter @AppliedMed_GYN

©2020 Applied Medical Resources Corporation. All rights reserved.

Applied Medical, the Applied Medical logo design and marks designated with a ® are trademarks of
Applied Medical Resources Corporation, registered in one or more of the following countries: Australia,
Canada, Japan, South Korea, the United States, and/or the European Union. 281174-EN-AUS-A







AGES ART PRIZE & CHARITY AUCTION

AGES is pleased to announce **Lucila Zentner** as the 2019/2020 AGES Society Art Prize winner.

Lucila Zentner is an Australian artist working predominantly in oils. Lucila combines a love and practice of fine art with a career in medicine, practicing as a Radiologist and Nuclear Medicine specialist.

She has lived and worked in Regional Victoria and NSW over the last 10 years and has now moved studio to Sydney. Lucila paints private commissions as well as for private and public institutions ranging from professional medical suites/hospitals to cafes.

Artist Statement

I paint to hold onto a moment, to thrill the senses, to delight, to mourn and to live. My paintings are oil on canvas or linen, representational, mildly abstracted, expressionistic. All are of people, places or ideas. I enjoy gestures, light and form and shadows. My muses are my family, my friends and the Australian landscape. My styles are diverse, but the brushstrokes are always solid, definite and final.

The artworks will be auctioned at the AGES Annual Black Tie Charity Auction & Awards Gala Dinner on Friday 6th March 2020 at the Hyatt Regency, Sydney.

The proceeds of the Charity Auction will be donated to a charity of the Board's choice.

We do hope you are able to join us on this vibrant and fun-filled night. To purchase a ticket to Black Tie Gala Dinner to participate in the charity auctions, please visit the AGES Secretariat in the foyer.

For more information please visit the website www.ages.com.au



DAVINCI

INTUÎTIVE

RPA Surgical & Robotic Training Institute

Device Technologies, in collaboration with Intuitive, are proud to provide a comprehensive offering of da Vinci® training courses at the Royal Prince Alfred Surgical & Robotics Training Institute.

The lab is fully certified by Intuitive to offer the following courses:

- da Vinci® Basic Training
- da Vinci® Advanced Gynaecology Courses
- da Vinci® Fellow Training
- da Vinci® Nurse Coordinator Course

Da Vinci® Advanced Courses are hosted by expert Australian and International Robotic Surgeon.


For enquiries, please visit Device Technologies at Booth #23 or contact davinci@device.com.au







L 1300 DEVICE (338 423)



✓ customers@device.com.au

✓ customers@device.co.nz

www.device.com.au

www.device.co.nz





Surgicel is now in powder form!

SURGICEL® Powder Absorbable Haemostat

Built to stop continuous, broad-surface oozing — fast.

- Unique structure penetrates through blood to stop bleeding at the source2
- SURGICEL Powder has been demonstrated to sustain haemostasis even when it is irrigated3*
- Device delivers consistent expression of powder regardless of orientation⁴

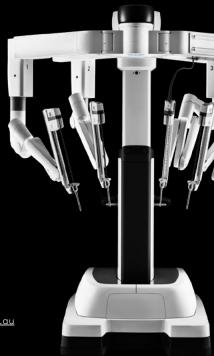
*Based on a preclinical animal study

References: 1. US Market Share Report, December 2016. Ethicon, Inc. 2. Wang A. Surface energy/tension analysis among ORC Aggregate, ORC Fine Fiber, and Arista Ethicon, Inc. 3. MacDonald M. SURGICEL* Powder versus ARISTATM AH and PerClot in a swine Acute Liver Biopsy Model. Final Report, PSE Accession No. 15-0720. Project No. 16438. September 2, 2015. 4. Expression testing—ADAPTIV Document 100293850-1. Ethicon. Inc.



Shaping the future of surgery Johnson & Johnson Medical Pty Ltd, 1-5 Khartoum Rd, North Ryde, NSW 2113







Minimal Access, Maximum Effect

The Intrauterine BIGATTI Shaver (IBS®) in 6 mm

- Direct suction of resected tissue
- Effective, precise and safe alternative to resectoscopes
- Purely mechanical resection
- Fully reusable system

KARL STORZ SE & Co. KG, Dr.-Karl-Storz-Straße 34, 78532 Tuttlingen/Germany KARL STORZ Endoscopy Australia Pty. Ltd., 68 Waterloo Road, Macquarie Park NSW 2113/Australia www.karlstorz.com







SurgicalPerformance Breakfast Session

When: Saturday 7th March 2020

Time: 7.15am - 8.15am

Where: Hyatt Regency Sydney

Requirements: Please bring a laptop or iPad

Registration essential *Breakfast included

This hands-on, interactive session will teach you how to make SurgicalPerformance work for you and provide valuable information such as:

- Claiming CPD points with SurgicalPerformance Optimising your own data entry
- How the use of Patient-Reported Outcome Measures (PROMs) will give you a knowledge advantage

Please ensure you bring your own questions as well - this is an interactive session!



FREE COMMUNICATIONS

SESSION 7: CHAIRMAN'S CHOICE Friday, 6th March 1315 - 1445 Grand Ballroom

A randomised, double-blind, placebo controlled trial of fractionated carbon dioxide laser treatment for women with post-menopausal vaginal atrophy symptoms

Fiona Li

Bladder Care Following Laparoscopy for Benign Non-Hysterectomy Gynaecological Conditions: A Randomised Controlled Trial

Lalla McCormack

Superficial endometriosis can be seen on ultrasound: a diagnostic accuracy study of a novel ultrasound technique called saline-infusion sonoPODography

Mathew Leonardi

The Myometrial-Cervical Ratio (MCR): A new measurement to improve the ultrasound diagnosis of Adenomyosis

Kate Stone

The Traffic Light Pilot Study: a pilot study assessing the quality of interventions in obstetrics and gynaecology.

Krystle Chong

Virtual Clinics in Gynaecology: Can we shorten the wait? Assessing the success, feasibility and patient acceptance of Virtual (Telephone) Clinics for Postmenopausal Bleeding.

Samantha Mooney

Fight or Flight: Biological measures of surgeon stress during surgery

Aaron Budden

We live in a virtual world: Training the trainee using an integrated Visual Reality Stimulator training curriculum

Samantha Mooney

Botulinum toxin A (Botox) injection into muscles of pelvic floor as a treatment for chronic pelvic pain secondary to pelvic floor muscular spasm - A Pilot Study

Alaina Francis

SESSION 3A: FREE COMMUNICATIONS Thursday, 5th March 1330 - 1500 Grand Ballroom 1

Maternal Morbidities: A Challenge For Bangladesh

Musarrat Sultana

Improved Low Anterior Resection Syndrome scores after rectal disc resection in women with Deep Infiltrating Endometriosis.

Vanessa Lusink

Safety, technique and outcomes of stellate ganglion blocks for vasomotor symptoms

Michelle W Emerson

International survey of obstetrician/ gynecologists on awareness of ultrasound for diagnosing endometriosis

Mathew Leonardi

Visual Symptoms among Surgeons Performing Minimally Invasive Surgeries in Australia and New Zealand

Ameer Alhusuny

MRI sliding sign: feasibility to assess bowel and uterine mobility using motion MRI in the preoperative planning for pelvic endometriosis?

Rose McDonnell

Risk factors for conversion to open surgery in benign gynaecological laparoscopies

Lucy Richards

A systematic review of the literature of pregnancy after bilateral salpingectomy

Tanja Baltus

Augmentation of Native Tissue Vaginal Repair with autologous biological graft: Safety, feasibility and efficacy

Robert Carey

SESSION 3B: FREE COMMUNICATIONS Thursday, 5th March 1330 - 1500 Grand Ballroom 2

Increasing the adoption of ambulatory hysteroscopy in Australia - cost comparisons and patient satisfaction

Pav Nanayakkara

Temporal and external validation of the Ultrasound-Based Endometriosis Scoring System (UBESS)

Mercedes Vaquero

Pre-operative Imaging in Deep Infiltrating Endometriosis: predicting depth of disease in rectosigmoid specimens.

Kate Stone

Gynaecology trainees would benefit from a competency-based medical education model in learning ultrasound for endometriosis: A learning curve study for the detection of pouch of Douglas obliteration and deep endometriosis of the rectum in gynaecological sonology trainees

Jozarino Ong

Is the World Endometriosis Research Foundation, WERF, Endometriosis Phenome and Biobanking Harmonisation Project (EPHect) Questionnaire a good triaging tool for women with ovarian and posterior compartment endometriosis?

Kiran Vanza

Correlation between Transvaginal Ultrasound (TVUS) findings and laparoscopy in prediction of Deep Infiltrating Endometriosis (DIE)

Melinda Pattanasri

Looks Can Be Deceiving: the Prevalence of Deep Endometriosis and Pouch of Douglas Obliteration When the Ovaries are Normal

Kiran Vanza

Cystic Spaces in the Endometrium, a Contemporary Retrospective Cohort Study in a Tertiary Centre

Rosemary D McBain

Developing a tool to predict absence of endometriosis in women with pelvic pain

Charlotte Reddington

DIGITAL FREE COMMUNICATIONS
Thursday, 5th March
Morning Tea, 1010 - 1040
AGES Art Cafe, Foyer

Fumarate Hydratase Deficiency Leiomyomas

Sam Daniels

Laparoscopic Hemi-hysterectomy for Obstructive Uterine Didelphys with Unilateral Vaginal Hypoplasia

Bridie Stewart

Pelvic Microbiome - A potential new player in the understanding of Endometriosis.

Lior Levy

DIGITAL FREE COMMUNICATIONS Thursday, 5th March Lunch, 1230 - 1330

Lunch, 1230 - 1330 AGES Art Cafe, Foyer

Improving clinical outcomes through audit in a regional gynaecology unit

Cheryl Yim

Neck/Shoulder Problems and Headaches among Surgeons Performing Minimally Invasive Surgeries in Australia and New Zealand

Ameer Alhusuny

The Dalton Modified Hasson Technique: A 10 year review

Ann Marie Tan

How bad are these adhesions? A review of the classification of Asherman Syndrome and a video demonstration.

Dave R Listijono

Can we use the ovarian sliding sign at transvaginal ultrasound to predict the need for ureterolysis at laparoscopy for women with suspected endometriosis? A retrospective observational study.

Tanushree Rao

Clinical features of atypical polypoid adenomyoma of the uterus; a single sites review of three cases.

Vanessa El-Achi

Laparoscopic Transabdominal Cerclage - outcomes of 244 pregnancies

Alex Ades

Laparoscopic hysterotomy to drain haematometrocolpos: an alternative surgical approach to relieve a blocked hemiuterus in an adolescent with a didelphyic uterus

Zain Battikhi

Minimally Invasive Surgery in the Morbidly Obese Patient undergoing Hysterectomy - Single centre experience.

Vanessa El-Achi

Transvaginal Ultrasound Can Accurately Predict Endometriosis Severity: a Feasibility Study Applying an Ultrasoundbased American Society of Reproductive Medicine (ASRM) Classification of Endometriosis to Laparoscopic Surgical Findings

Jozarino Ong

DIGITAL FREE COMMUNICATIONS Thursday, 5th March Afternoon Tea, 1500 - 1530 AGES Art Cafe, Foyer

Effect of diagnostic, imaging and surgical intervals on surgical outcomes in cases of suspected appendicitis in pregnant patients at a tertiary specialist obstetrics and gynaecology hospital and a general tertiary hospital.

Sean Copson

Risk-Reducing Salpingectomy - What do we know about Australian practice and where are we heading?

Helena M Obermair

Uterine Positioning System: First Australian series

Sam Daniels

Forewarned is Forearmed: The Surgical Implications of Ovarian Fixation in Endometriosis

Simona Marra

DIGITAL FREE COMMUNICATIONS Friday, 6th March Morning tea, 1000 - 1030 AGES Art Cafe, Foyer

Tackling the Tricky Cervix at Hysteroscopy **Alexander Chen**

Prophylactic ureteric catheters

Prophylactic ureteric catheters in complex gynaecological surgery: a retrospective study.

Brindaa Tharmarajah

Oxidised regenerated cellulose mimicking post-surgical abscess

Cherynne Johansson

Assessment of preoperative and intraoperative factors associated with the degree of difficulty in performing a laparoscopic hysterectomy

Samuel Vo

DIGITAL FREE COMMUNICATIONS Friday, 6th March Lunch, 1215 - 1315 AGES Art Cafe, Foyer

The All-In-One Endometrioma Excision **Praveen De Silva**

The Immediate Development of Colovaginal Fistula after Hysterectomy. An Unusual Presentation.

Praveen De Silva

Laparoscopic Transabdominal Cerclage outcomes of subsequent pregnancies with the same suture

Alex Ades

The frequency of ureterolysis in women undergoing laparoscopic surgery for suspected endometriosis: A retrospective observational study.

Tanushree Rao

Fumarate hydratase deficiency in leiomyomas. Post-operative management and counselling

Mikhail Sarofim

Laparoscopic Reverse Submucosal Dissection (Sydney Shaving): standardising rectal shaving for bowel endometriosis

Mujahid Bukhari

Rates and route of hysterectomy in a tertiary teaching hospital

Kate Martin

Myomatous erythrocytosis in a large fibroid uterus

Chitra Varanasi

About 53 consecutive cases of Fertiloscopy (a.k.a. trans vaginal hydro laparoscopy). A single centre experience

Lionel Reyftmann

DIGITAL FREE COMMUNICATIONS
Friday, 6th March
Afternoon Tea, 1445 - 1515
AGES Art Cafe, Foyer

Appendiceal endometriosis - a challenging diagnosis

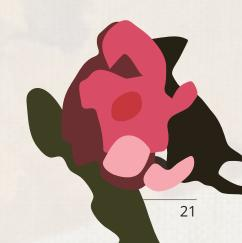
Reuben Chen

Intraovarian stem cells for ovarian rejuvenation: A review of the literature **Kate Tyson**

Laparoscopic Burch Colposuspension Using a Burch Elevator

Rosemary D McBain

Bowel adhesions: divide and conquer! **Alison Bryant-Smith**



FUTURE EVENTS



LAP-D Workshops MERF QUT Brisbane April, August & November 2020



AGES RANZGOG Trainee Workshop RACS, Melbourne 13th & 14th June 2020



AGES/AAGL AFFILIATED SOCIETY FOCUS MEETING 'Advancing the Art: The Future of Endoscopic Surgery' Hyatt Regency Bangkok Sukhumvit 17th & 18th July 2020



AGES PELVIC FLOOR SYMPOSIUM 'I can see clearly now!' Adelaide Convention Centre, Adelaide 30th & 31st October 2020



AGES/MEDTRONIC Train the Trainer Workshop Held 3-4 times annually throughout Australia



AGES SEMINARS Who do you want to be when you grow up? Sydney, Brisbane & Perth May 2020



AGES XXXI ANNUAL SCIENTIFIC MEETING Crown Promenade, Melbourne 4th – 6th March 2021

